

# INTERNATIONAL JOURNAL OF ENGINEERING SCIENCES & RESEARCH TECHNOLOGY

**ISSN: 2277-9655** 

**CODEN: IJESS7** 

**Impact Factor: 4.116** 

PERFORMANCE & EMISSION ANALYSIS OF CI ENGINE BY USING BLENDS OF COTTONSEED OIL & BUTANOL

Shivram B. Janjal<sup>\*</sup>, Prof. D. N. Hatkar

Department of Mechanical Engineering, MGM's COE Nanded, Maharashtra, India.

**DOI**: 10.5281/zenodo.188624

#### ABSTRACT

With a recent energy crisis, alternative fuel, especially for transportation, has been explored to reduce the consumption of gasoline, on the way of which use of alcohol & biodiesel have been successfully promoted to reduce this uneven diesel -gasoline consumption pattern; whereas, Diesel-Biodiesel& ethanol blends was tested for performance and emission with acceptable results. However, diesel biodiesel-ethanol blends still faces challenges in finding suitable emulsifier, preventing water absorption from ambient and adapting existing distribution infrastructure to cope with low flash point. Hence, the present study evaluates feasibility in using butanol blending with diesel-biodiesel due to no need for emulsifier, less moisture absorption and less variations in physical/chemical properties of the blends. Diesel biodiesel were blended at concentration B-10, B-20 and B-30 Diesel-biodiesel & Butanol were blended at concentrations of DBB [50:10:40], DBB [50:20:30], DBB [50:30:10], by volume without any emulsifier additive to observe solubility and stability. Relevant physical and chemical properties were measured and compared with specification of diesel. Then blends were tested with unmodified single cylinder diesel engine for engine performance, fuel consumption and emissions, with comparison to commercially available diesel in the market. The physical/chemical properties of the blends reveal acceptable values; whereas, the engine testing results reveal that DBB [50:30:20], can be used in single cylinder diesel engine to the Engine.

KEYWORDS: CI Engine, Cottonseed Biodiesel, Performance analysis, Emission analysis.

#### INTRODUCTION

Diesel engines are widely used for transportation, energy production, and agricultural and industrial applications because of their high fuel conversion efficiencies and durability. Petroleum-based fuels are used in diesel engines, which have a wide range of use in many sectors. However, it is well-known that petroleum resources are limited and depleting day by day. In addition, pollutant emissions resulting from diesel combustion have negative effects on both human health and the environment [1]. So it is necessary to reduce these emissions in diesel engines fueled with petroleum diesel fuels. The main regulated pollutants in diesel engines are nitrogen oxides (NOx), carbon monoxide (CO), unburned hydrocarbons (HC), and smoke, and they have been regulated by the laws in many countries. Therefore, due to the depletion of petroleum resources and increasing environmental concerns, there is great demand for finding alternatives to petroleum-based diesel fuel.

Alternative fuel means the term refers to substances (excluding conventional fuels like gasoline or diesel) which can be used as fuels. Which promise a harmonious correlation with sustainable development energy conservation, efficiency & environmental preservation, has become highly pronounced in present days [2].Almost all types of vegetable oils can be used to replace the diesel oil after proper filtration, degumming and dewaxing engines for a short-term period [3].Cottonseed oil may be used as resource to obtain bio diesel [4]. Transesterification is best method to decrease the viscosity & increase the volatility among all other process like pyrolysis, Dilution with hydrocarbon blending, Micro-emulsion. Biodiesel from edible and non-edible oil feedstocks has lower peak cylinder pressure and lower heat release rate ion [5]. Biodiesel mixtures showed less CO, PM, smoke emissions than those of neat diesel fuel. NO<sub>x</sub> emission with biodiesel mixtures showed higher values when compared with neat diesel fuel. Compared to the neat diesel fuel, 10% biodiesel mixtures reduced PM, smoke emissions by 24% and 14%, respectively [6]. NOx emissions increased with n-butanol/diesel fuel blends during all operation conditions [7]. The oxidative stability of cottonseed biodiesel was correlated to



ISSN: 2277-9655 Impact Factor: 4.116 CODEN: IJESS7

content of pigment. Darker the color more stable the biodiesel [8].Moreover, adding alcohol into biodiesel blends improves the stability of blends [9]. Ethanol addition results in an improvement in BP, BTE and fuel consumption, however BSFC decrease because of lower C.V. CO & HC also reduced however CO2 may increased marginally [10].

The objective of present work is to study the performance characteristics on CI engine and to evaluate emission profiles for Carbon-di-oxide (Co<sub>2</sub>), Carbon-Monoxide (CO), Nitrogen Oxides (NO<sub>x</sub>), Unburnt Hydrocarbons(UBHC) for the selected blends of Diesel- Biodiesel- Butanol.

#### MATERIALS AND METHODS

The performance and emission test were conducted on a one cylinder, 4S, water cooled diesel engine. The specification of test engine is given in table 1. The setup consists of single cylinder, four strokes, Diesel engine connected to eddy current dynamometer for loading. It is provided with necessary instruments for combustion pressure and crank-angle measurements. These signals are interfaced to computer through data acquisition device for PØ PV diagrams. Provision is also made for interfacing airflow, fuel flow, temperatures and load measurement. The set up has stand-alone panel box consisting of air box, fuel tank, manometer, fuel measuring unit, transmitters for air and fuel flow measurements, process indicator and engine indicator. Rota meters are provided for cooling water and calorimeter water flow measurement. The setup enables study of engine performance for brake power, indicated power, frictional power, BMEP, IMEP, brake thermal efficiency, indicated thermal efficiency, Mechanical efficiency, volumetric efficiency, specific fuel consumption, A/F ratio and heat balance. Lab view based Engine Performance Analysis software package 'Enginesoft' is provided for on line performance evaluation A multilayer gas analyzer were used to measure the exhaust gas emission. A schematic diagram of experimental setup is shown in fig. 1. The engine was started with diesel and kept in running till steady state attained for each and every fuel. The operating variables are determined at constant speed of 1500 rpm at varying load. The load varied from 0% to 100% with interval 25%. Fuel tank was cleaned every time while changing the fuel.

The tested fuels were diesel, it's mixture with cottonseed biodiesel and butanol. The blend of cottonseed biodiesel were selected is B-10(10% biodiesel+90%diesel), B-20(20%biodiesel+80%diesel) and B-30(30%biodiesel+70%diesel). The blend of cottonseed biodiesel and butanol were used DBB 50:10:40(50%diesel+10%biodiesel+40%butanol), DBB 50:20:30 and DBB 50:30:20. Diesel is used as base fuel for current study. Cottonseed biodiesel used for this study obtained from cottonseed and methyl alcohol by Transesterification process

Table 1: The specification of test engine					
Engine Brand	Kirloskar Diesel				
Engine Type	Water cooled				
Dynamometer	Eddy current dynamometer				
Number of cylinder	Single cylinder				
Bore x Stroke	87.5 mm x 110 mm				
Power	5.2 kW at 1500 rpm				

#### Figure:

- 1. Engine,
- 2. Alternator,
- 3. Load cell
- 4. Diesel Tank,
- 5. Pressure sensor,
- 6. TDC Position sensor
- 7. Computer,
- 8. Exhaust gas analyzer.
- 9. Air box,
- 10. Data acquisition system,

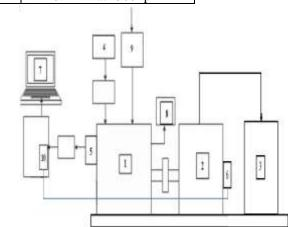


Fig.1 Experimental setup

http://www.ijesrt.com@International Journal of Engineering Sciences & Research Technology



Table 2: Properties of fuel used										
Properties Diesel	Discal P 1	B-10	B-20	B-30	B-100	DBB	DBB	DBB		
	D-10 D	<b>D-</b> 20	Б-30	<b>D-100</b>	50:10:40	50:20:30	50:30:20			
Density	830	835	836	840	876	830	832	835		
Viscosity	2.9	3.9	3.8	4.2	5.9	2.6	2.9	3.6		
Heating Value	42.5	42	41.5	40.9	38.55	41.8	42	42.5		
Cetane Number	51	51.3	51.3	51.5	52.91	48.5	49.8	50.5		

Table 2: Properties of fuel used

## **RESULTS AND DISCUSSION**

## Brake Power (BP)

Brake power of diesel engine increases with load. This trend is similar for all blends. As shown in fig. Brake power decreases slightly as percentage of biodiesel increases in blend. It is because of lower eating value of biodiesel and butanol. Maximum brake power observed with B-20 and B-30 blend at full load which is 3.37 kW. Minimum Brake power got 3.17 kW with DBB- 50-30-20.

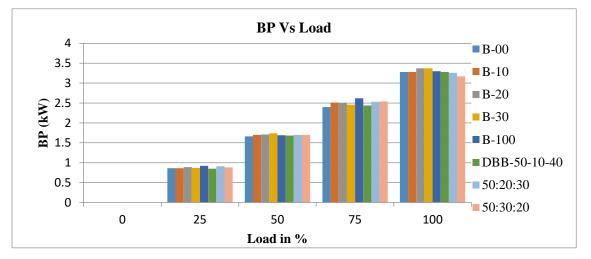


Fig.2 Comparison of BP

## Brake Specific Fuel Consumption (BSFC)

A comparison of BSFC for various biodiesel blends is shown in fig. 2. It is observe that BSFC increases as percentage of biodiesel increases in blends. Pure diesel has lowest BSFC as compare to all biodiesel blends. This is because of lower calorific value of biodiesel. Maximum increment in BSFC was 6.52% for B-100 as compare to diesel and minimum increment was 2.32% for B-10.

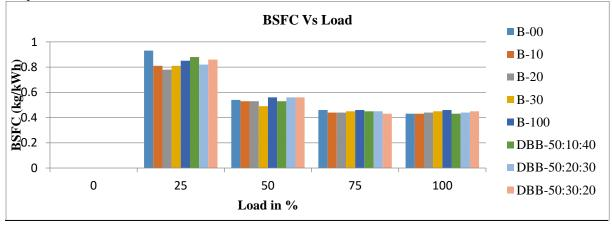


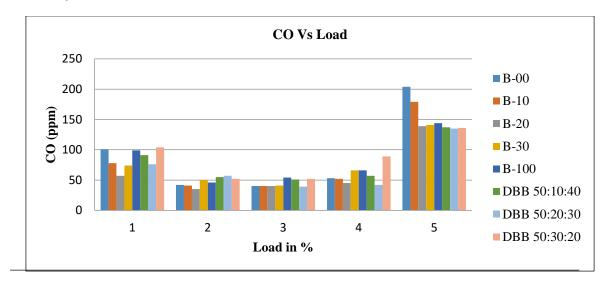
Fig.2 Comparison of BSFC

http://www.ijesrt.com@International Journal of Engineering Sciences & Research Technology



# Carbon Monoxide (CO)

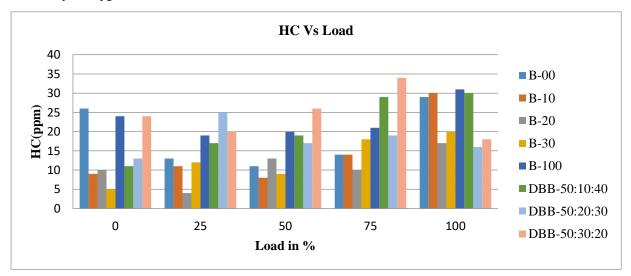
A comparison of CO emission for various blends is given in fig.3. It is observed that CO emission reduced as percentage of biodiesel increase in fuel. Maximum decrement in CO was 33.8% for DBB 50:20:30 of pure diesel. It is because of higher oxygen content in biodiesel and butanol. Butanol is more oxygen than biodiesel. That is why DBB 50:20:30 showed less CO emission than B-20.



#### Fig.3 Comparison of CO

## Hydrocarbon (HC)

Fig.4 shows the variation of hydrocarbon emissions for cotton seed biodiesel blends and diesel in comparison with diesel. It is noticed that for all test fuels hydrocarbon (HC) emissions are increasing with increasing load. Hydrocarbon emissions are reducing on increasing blend percentage. Maximum decrement in HC emission was 44.8% for DBB 50:20:30 of diesel. Reason is maximum amount of injected biodiesel combustion with availability of oxygen in it.



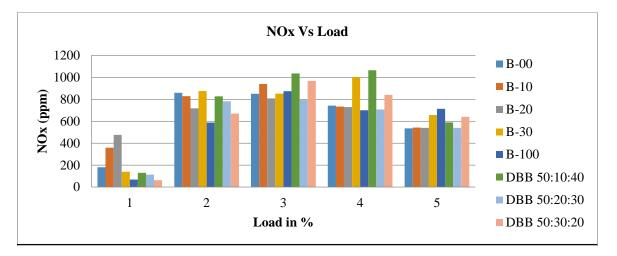
#### Fig.4 Comparison of HC

http://www.ijesrt.com@International Journal of Engineering Sciences & Research Technology



## Nitrogen Oxides (NOx)

Fig.5 shows variation in No<sub>x</sub> emission for various biodiesel blends. It is observed that No<sub>x</sub> emission increase as percentage of biodiesel increases in fuel. Maximum increament of No<sub>x</sub> emission was 33.27% of diesel for B-100. The increase in No<sub>x</sub> emission when biodiesel blend used is because of rise in combustion temperature due to clean combustion of biodiesel as biodiesel content more oxygen. Diesel-Biodiesel-Butanol blends showed reduction in No<sub>x</sub> emission. This because of cooling effect of butanol as it's higher latent heat of vaporization of butanol.



#### Fig.5 Comparison of NO<sub>X</sub>

## CONCLUSION

## **Emission Parameters**

- The blend B-20 and DBB 50-20-30 shows minimum emission of Unburnt Hydrocarbon at full load. Reduction in Unburnt Hydrocarbon is 41.37% and 44.82% for B-20 and DBB 50-20-30 respectively as compared to commercial diesel.
- The blend DBB 50-20-30 shows minimum emission of Carbon monoxide. Reduction in CO emission is 50%. However, DBB 50-30-20 and B-20 shows significant decrement in CO emission. CO decrement in DBB 50-30-20 and B-20 is 47.89% and 26.84% as compared to commercial diesel.
- The blend B-20 and DBB 50-20-30 reduces the carbon dioxide at full load by 3.88% and 4.94% respectively as compared to commercial diesel fuel.
- The blend DBB 50-30-20 shows maximum emission of Nitrogen oxides. It is 57% more than commercial diesel fuel. B-20 and DBB 50-20-30 shows 2.42% and 5.60% increament in nitrogen oxide emission.

## **Performance analysis**

- Maximum brake power obtain 3.37 kW when B-20 blend is used. There in no significant change in brake power when biodiesel is used
- Maximum BSFC increased by 6.97 % compared to commercial diesel
  - From experimental results it reveals that among all the Biodiesel & DBB blends, the blend with proportion of [50:20:30] gives better result in terms of fuel properties and engine parameters like performance and emissions.

## REFERENCES

- R.E. Morris, A. K. Pollack, G. E. Mansell, C. Lindhjem, Y. Jia, and G. Wilson, "Impact of Biodiesel Fuels on Air Quality and Human Health" in ENVIRON International Corporation Novato, California, 2003
- [2] Gaurav Dwivedi, Siddhartha Jain, M. P. Sharma, "Diesel engine performance and emission analysis using biodiesel from various oil sources- Review "in J. Mater . Envron. Science 4(4), 2013
- [3] Ejaz M. Shahid , Younis Jamal, "A review of biodiesel as vehicular fuel" in Renewable and Sustainable Energy Reviews, 2007



[Janjal\* et al., 5(12): December, 2016]

- [4] Md. Nurun Nabi , Md. Mustafizur Rahman, Md. Shamim Akhter, "Biodiesel from cotton seed oil and its effect on engine performance and exhaust emissions" in Applied Thermal Engineering 29 (2009) 2265–2270
- [5] M. Mofijur, H.H. Masjuki, M.A. Kalam, A.E. Atabani, M.Shahabuddin, S. M Palash, M.A. Hazrat, "Effect of biodiesel from various feedstocks on combustion characteristics, engine durability and materials compatibility: A review" in Renewable and Sustainable Energy Reviews 28 (2013) 441–455
- [6] Md. Nurun Nabi, Md. Mustafizur Rahman, Md. Shamim Akhter, "Biodiesel from cotton seed oil and its effect on engine performance and exhaust emissions" in Applied Thermal Engineering 29 (2009) 2265–2270
- [7] Byungchul Choi, Young Kwon Kim, Gilsung Jung, Chunhwan Lee, Xiaolong Jiang, Inchul Choi, "Effect of diesel fuel blend with biobutanol on the emission of turbocharged CRDI diesel engine" in Energy Procedia 61 (2014) 2145 – 2148
- [8] Xiaohu Fan, Xi Wang, Feng Chen, Daniel P. Geller and Peter J. Wan, "Engine Performance Test of Cottonseed Oil Biodiesel" in The Open Fuels & Energy Science Journal, 2008, 1, 40-45
- [9] Areerat Chotwichien , Apanee Luengnaruemitchai , Samai Jai, "Utilization of palm oil alkyl esters as an additive in ethanol-diesel and butanol-diesel blends" Fuel88(2009) 1618-1624
- [10] Avinash Kumar Agarwal, "Biofuels (alcohols and biodiesel) applications as fuels for internal combustion engines" in Progress in Energy and Combustion Science 33 (2007) 233–271
- [11] R.J. Crookes, "Comparative bio-fuel performance in internal combustion engines" in Biomass and Bioenergy 30 (2006) 461–468
- [12] C.D. Rakopoulos, K.A. Antonopoulos, D.C. Rakopoulos, D.T. Hountalas, E.G. Giakoumis, "Comparative performance and emissions study of a direct injection Diesel engine using blends of Diesel fuel with vegetable oils or bio-diesels of various origins" in Energy Conversion and Management 47 (2006) 3272–3287
- [13] Cherng-Yuan Lin, Hsiu-An Lin,"Diesel engine performance and emission characteristics of biodiesel produced by the peroxidation process" in Fuel xx (2005) 1–8
- [14] Joaqui'n A. Moro'n-Villarreyes, Cristian Soldi, Alexandra M. de Amorim, Moacir G. Pizzolatti , Antonio P. de Mendonc, a Jr., Marcelo G.M. D'Oca, "Diesel/biodiesel proportion for by-compression ignition engines" in Fuel 86 (2007) 1977–1982
- [15] Magi'n Lapuerta, Octavio Armas, Jose'Rodri'guez-Ferna'ndez, "Effect of biodiesel fuels on diesel engine emissions" in Progress in Energy and Combustion Science 34 (2008) 198–223
- [16] Zhi Wang, Haoye Liu, Jun Zhang, Jianxin Wang, Shijin Shuai, "Performance, combustion and emission characteristics of a diesel engine fueled with polyoxymethylene dimethyl ethers (PODE3-4)/ diesel blends" in Energy Procedia 75 (2015) 2337 – 2344
- [17] A. Sanjida, H.H. Masjukia, M.A. Kalama, S M Ashrafur Rahmana, M.J. Abedina, M.I.Rezab, H.Sajjada, "Experimental investigation of palm-jatropha combined blend properties, performance, exhaust emission and noise in an unmodified diesel engine" in Procedia Engineering 90 (2014) 397 - 402
- [18] Gaurav Paula, Ambarish Dattab, Bijan Kumar Mandalc, "An Experimental and Numerical Investigation of the Performance, Combustion and Emission Characteristics of a Diesel Engine fueled with Jatropha Biodiesel" in Energy Procedia 54 (2014) 455 – 467